

Overview and Investment Philosophy

Global Investments

The Manager's risk-adjusted return philosophy is implemented through three key tenets:

VG1, the Company, provides investors with access to a concentrated portfolio, predominantly comprised of Long Investments and Short Positions in global listed securities; and the investment expertise of VGI Partners, the Manager.

01

Capital preservation

The Manager believes that risk comes from not properly understanding your investments and places a great deal of importance on assessing downside risk.

02

Superior long-term compound growth

The Manager believes that great businesses purchased with a 'margin of safety' held for the long term are best placed to provide superior compound returns.

03

Concentration

The Manager aims to be concentrated enough in its best ideas so as not to dilute overall returns but hold enough Long Investments in order to provide an appropriate level of diversification. The top five Long Investments typically represent 40-50% of the portfolio NAV.

Key Details

ASX Code	VG1
Share Price	\$2.18
Listing Date	28 September 2017
Portfolio Value	\$1,025.1 million
Shares on Issue	402.2 million
Market Capitalisation	\$876.8 million

Investment Guidelines

No. of Long Investments

Typically, 10 to 25;

currently 29

No. of Short Positions Typically, 10 to 35; currently 8

Month End Exposures

Long Equity Exposure	98%	
Short Equity Exposure	(19%)	
Gross Equity Exposure	117%	
Net Equity Exposure	79%	
Cash Weighting	21%	

Net Tangible Asset (NTA) Per Share After All Applicable Fees and Charges

Pre-Tax NTA¹

Post-Tax NTA²

\$2.55

\$2.58

Source: Citco Fund Services. Figures are unaudited

¹ 'Pre-Tax NTA' is calculated before all taxes.

² 'Post-Tax NTA' is calculated after tax on realised gains/losses, deferred tax assets and deferred tax liabilities, but before allowing for deferred tax liabilities/deferred tax assets on unrealised qains/losses.

Return	Pre-Tax NTA	Post-Tax NTA	Share Price
1 month	-1.0%	-0.8%	1.4%
3 months	1.8%	1.1%	-0.7%
6 months	10.9%	10.1%	20.0%
Financial Year to Date	16.8%	14.9%	21.2%
Since Inception	31.0%	32.4%	13.4%
Compound Annual Return	8.0%	8.3%	3.7%

Sources: Citco Fund Services (NTA), Bloomberg (Share Price).
NTA figures are unaudited. All data has been adjusted for VC1's capital raising in 2019. Pre-Tax
NTA Return is defined as the movement in Pre-Tax NTA plus dividends. Post-Tax NTA Return is
defined as the movement in Post-Tax NTA plus dividends. NTA Return is shown after all applicable
fees and charges. Share Price Return is defined as the movement in the VC1 Share Price at the end
of the period (applying the Price Adjustment Factor from Bloomberg) plus dividends.

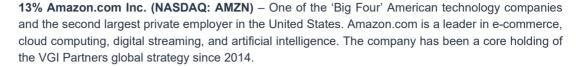
Date of release: 12 April 2021

Authorised for release by the Company Secretary



Top Ten Long Investments: 67% of VG1 Portfolio







10% Mastercard Inc. (NYSE: MA) – Global payments processor in a duopoly with Visa. The industry benefits from a strong secular trend toward electronic payments over cash and cheques and the COVID pandemic has accelerated this shift. Significant growth opportunities also exist in developing countries and new payment technologies (such as PayPass) that enable the more frequent use of electronic payments. Mastercard has been a core holding of the VGI Partners global strategy since 2009.



9% Pinterest Inc. (NYSE: PINS) – Established in 2009, Pinterest is an image sharing and social media service with 400 million monthly active users. Pinterest offers a 'visual search' function that allows users to search for elements in images, guiding them to suggested similar content within the company's database. Pinterest is at an early stage of commercialising its activities outside of the United States.



7% CME Group Inc. (NASDAQ: CME) – Tracing its origins back to 1848, CME Group is the world's largest financial derivatives exchange and trades in asset classes that include agricultural products, currencies, energy, interest rates, metals and stock indexes. CME Group has been a core holding of the VGI Partners global strategy since 2009.



6% Olympus Corporation (TYO: 7733) – Having launched the world's first commercial gastro-camera in 1952, Olympus is the global leader in gastrointestinal endoscopes with a market share of over 70%.



6% SAP SE (ETR: SAP) – The dominant market leader in providing mission-critical operational software to the largest enterprises globally. This software is very 'sticky' due to high switching costs and has customer renewal rates close to 100%. We believe these high switching costs will be critical in driving a successful transition of SAP's customer base from on-premise software into the cloud.



5% Cie Financière Richemont SA (SWX: CFR) – Switzerland-based luxury goods holding company with particular strengths in jewellery, watches and writing instruments. Through its prestigious Maisons, which include Cartier and Van Cleef & Arpels, Richemont has significant exposure to the Asian consumer with 45% of sales made in the Asia Pacific region.



4% Otis Worldwide Corporation (NYSE: OTIS) – Based in the USA, Otis is the world's largest manufacturer of vertical transportation systems, principally focusing on elevators, moving walkways and escalators. Otis was spun off as an independent company in April 2020, 44 years after it was acquired by United Technologies (now Raytheon).



4% Française des Jeux (EPA: FDJ) – Privatised by the French government in 2019, FDJ has the exclusive licence to operate lottery games in France, from traditional draw-based lotteries to instant win games and scratch-cards. In addition, FDJ has the exclusive license to operate physical sports betting terminals and owns an online sports betting bookmaker.



4% IAC/InterActiveCorp (NASDAQ: IAC) – Owns marketplaces and properties across media and internet. IAC has created significant shareholder value over time through the incubation of assets such as Expedia, TripAdvisor, LendingTree, Live Nation and Match Group (owner of Tinder), which have subsequently been spun off to IAC shareholders. Currently IAC's main assets are Vimeo, a software business for video apps, and ANGI Homeservices, the leading US marketplace for home-services.

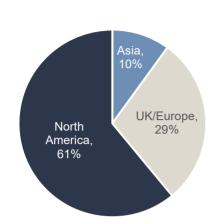
Net Currency Exposures of Portfolio (Equities and Cash)



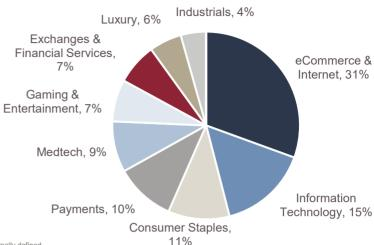
Monthly NTA Statement

as at 31 March 2021





Long Portfolio by Sector



Sources: VGI Partners, Bloomberg. Asia includes ASX-listed securities. Sectors have been internally defined.

Commentary

The portfolio's return (net of all fees and expenses) for the month of March was -0.8%. The portfolio's Long Investments detracted -0.2% from performance for the month and the Short portfolio, currently comprising eight Shorts, detracted -0.6% from performance. The portfolio has 100% Australian Dollar exposure (equities and cash) and therefore currency fluctuations did not directly impact the return in March.

Key contributors to the return were Otis +0.3%, Reckitt Benckiser +0.3% and Yakult Honsha +0.2%. Pinterest detracted -0.7% during the month.

Three new Short Positions were initiated in March and one small Short Position was closed.

During the month, around 2.1 million VG1 shares were bought under the on-market buy-back at an average price of \$2.18.

Company Details

VGI Partners
Global Investments Limited
ABN 91 619 660 721
39 Phillip Street
Sydney NSW 2000 Australia
www.vgipartners.com/lics/vg1

Board of Directors

David Jones Chairman

Robert Luciano, CFA

Director,

Portfolio Manager

Adelaide McDonald, CFA Independent Director

Lawrence Myers, CA

Independent Director

Noel Whittaker AM Independent Director

Key Contacts

Company Secretary

Ian Cameron

Head of Investor Relations

Ingrid Groer, CFA

T. 1800 571 917 (inside Australia) +61 2 9237 8923 (outside Australia)

E. investor.relations@vgipartners.com

Share Registry

Boardroom Pty Limited

T. 1300 737 760 (inside Australia) +61 2 9290 9600 (outside Australia)

E. enquiries@boardroomlimited.com.au